# studio WƏC



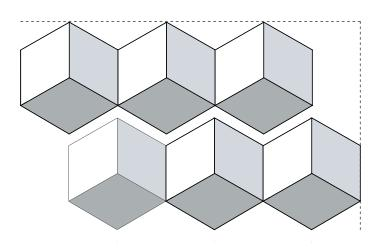
# MANUAL: CIRCULAR BEO FLOORING

### SHAPES

# BEO

ATTACH

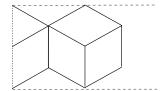
PLACE THE PARTS TOGETHER TO CREATE THE BEST 3D-EFFECT:

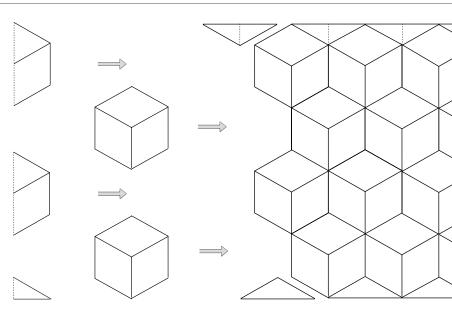


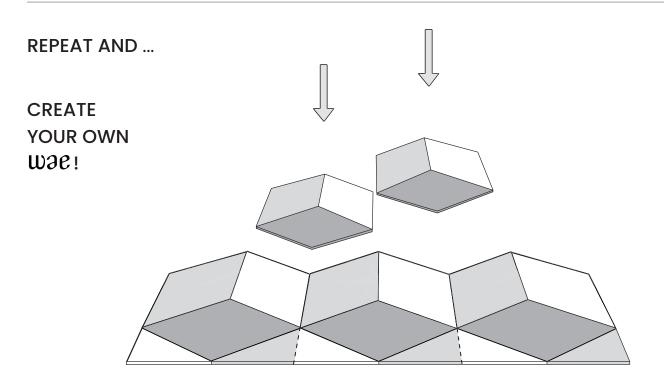
Althe

## PLACE AND CREATE

WITH THE BEO YOU CAN CREATE A BEAUTIFUL WALL TO WALL CARPET FOR A BIGGER SURFACE:







## EXAMPLE

