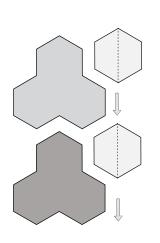

studio WƏC

Manual circular BOOM flooring

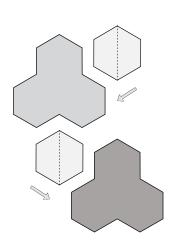



Pattern 1.





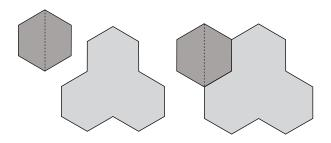
Pattern 2.





Shape

This is the 'Boom': a boomerang shape with a small hexagon. Place the two parts together:




Wall to wall

With the 'Boom' you can create a beautiful wall to wall carpet for a bigger surface.

Anti-slip

Use an anti-slip underlay, for example 'Uzin', so you can swap tiles for a longlasting and beautiful end result!

This Wae



or this Wae

